

# 22-23 Climate Survey for Students

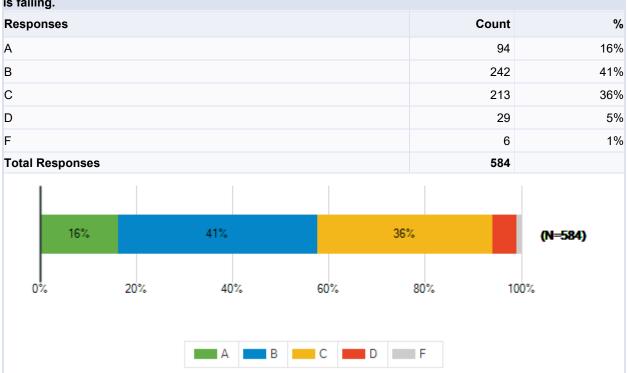
**Survey Results** 

#### **Randle High School**

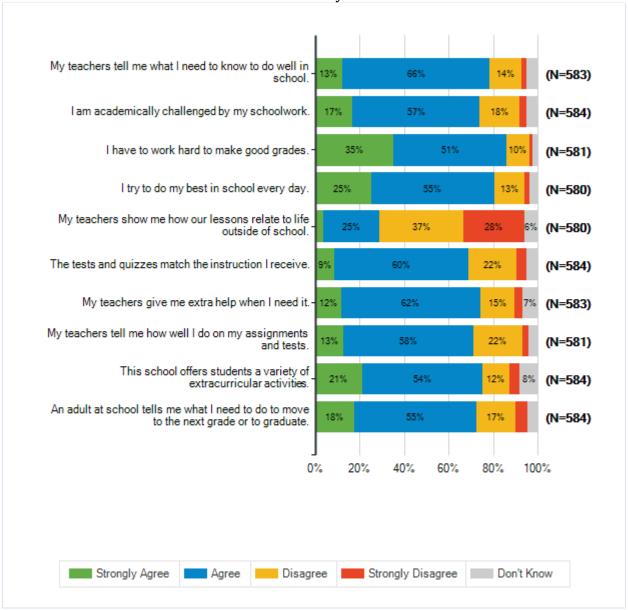
Lamar Consolidated ISD February 1 - March 21, 2023



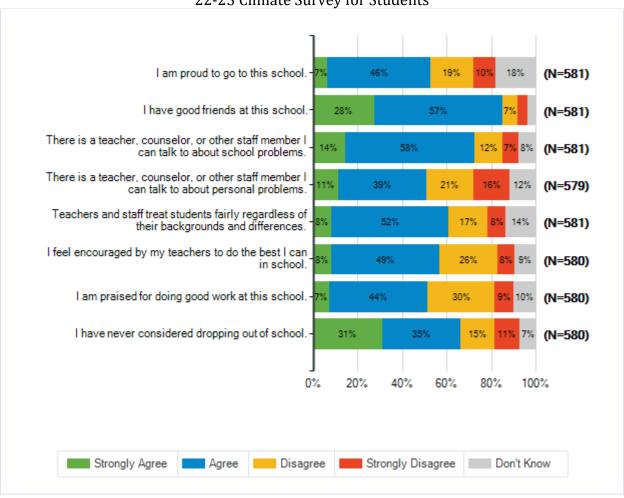
Students receive grades of A, B, C, D or F to report the quality of their work. What grade would you give the overall quality of the education at your school? On this scale, A represents outstanding, C is average and F is failing.



&r	bsp						
Нс	w strongly do you agree or d	lisagree wit	h each of th	e following sta	atements?		
		Strongly Agree	Agree	Disagree	Strongly Disagree	Don't Know	Total Responses
	My teachers tell me what I	73	384	83	14	29	
(a)	need to know to do well in school.	13%	66%	14%	2%	5%	583
	I am academically challenged	99	333	105	18	29	
(b)	by my schoolwork.	17%	57%	18%	3%	5%	584
	I have to work hard to make	205	295	59	8	14	
(c)	I have to work hard to make good grades.	35%	51%	10%	1%	2%	581
	I true to do mue boot in cobool	146	321	78	12	23	
(d)	I try to do my best in school every day.	25%	55%	13%	2%	4%	580
	My teachers show me how	23	146	217	160	34	
(e)	our lessons relate to life outside of school.	4%	25%	37%	28%	6%	580
	The tests and quizzes match	52	350	126	26	30	
(f)	the instruction I receive.	9%	60%	22%	4%	5%	584
	Musta a have sive was avere	69	364	88	21	41	
(g)	My teachers give me extra help when I need it.	12%	62%	15%	4%	7%	583
	My teachers tell me how well	74	338	128	16	25	
(h)	I do on my assignments and tests.	13%	58%	22%	3%	4%	581
	This school offers students a	125	314	71	25	49	
(i)	variety of extracurricular activities.	21%	54%	12%	4%	8%	584
	An adult at school tells me	104	319	102	32	27	
(j)	what I need to do to move to the next grade or to graduate.	18%	55%	17%	5%	5%	584



&r	ıbsp						
Но	w strongly do you agree or d	lisagree wit	h each of th	e following st	atements?		
		Strongly Agree	Agree	Disagree	Strongly Disagree	Don't Know	Total Responses
	I am proud to go to this	39	267	113	56	106	
(a)	school.	7%	46%	19%	10%	18%	581
	I have good friends at this	161	333	40	24	23	
(b)	school.	28%	57%	7%	4%	4%	581
	There is a teacher, counselor,	84	337	72	43	45	
(c)	or other staff member I can talk to about school problems.	14%	58%	12%	7%	8%	581
	There is a teacher, counselor, or other staff member I can	66	228	124	92	69	
(d)	talk to about personal problems.	11%	39%	21%	16%	12%	579
	Teachers and staff treat students fairly regardless of	49	305	101	47	79	
(e)	their backgrounds and differences.	8%	52%	17%	8%	14%	581
	I feel encouraged by my	47	282	150	46	55	
(f)	teachers to do the best I can in school.	8%	49%	26%	8%	9%	580
	Lam project for doing good	43	256	174	50	57	
(g)	I am praised for doing good work at this school.	7%	44%	30%	9%	10%	580
	I have never especially	182	203	87	65	43	
(h)	I have never considered dropping out of school.	31%	35%	15%	11%	7%	580

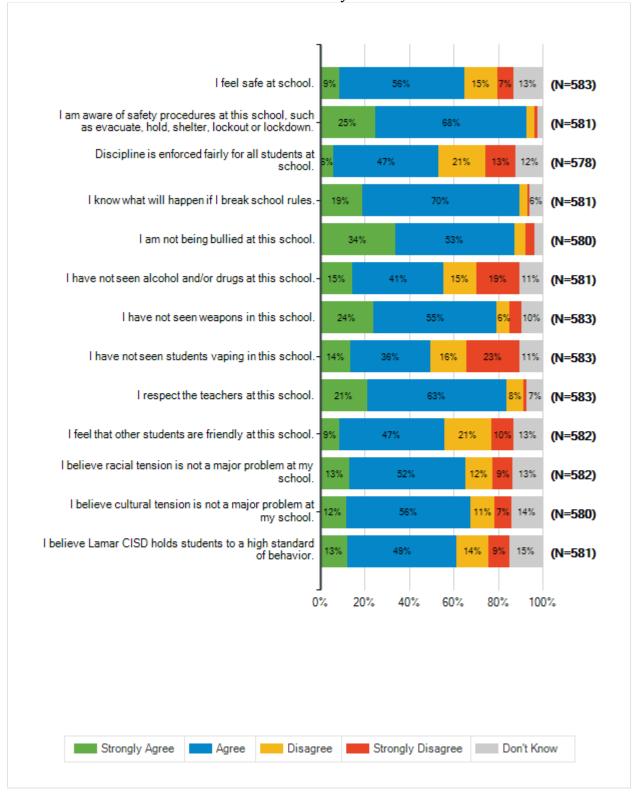


	ibsp ow strongly do you agree or d	lisagree wit	h each of the	following et	atements?		
	on ongry do you agree or u	Strongly Agree	Agree	Disagree	Strongly Disagree	Don't Know	Total Response
	I receive support that	26	286	151	46	74	
a)	addresses my individual needs.	4%	49%	26%	8%	13%	583
	I receive the support I need to	54	324	116	37	51	
o)	prepare for the next grade level/life after high school.	9%	56%	20%	6%	9%	582
		43	362	98	22	58	
c)	My teacher(s) is/are available when needed.	7%	62%	17%	4%	10%	583
		64	314	123	40	41	
d)	I adapt to changes easily.	11%	54%	21%	7%	7%	582
		51	269	145	64	53	
e)	I handle frustrations well.	9%	46%	25%	11%	9%	582
	I can complete all my	60	288	153	40	41	
f)	assignments in a timely manner.	10%	49%	26%	7%	7%	582
	I receive support that addres	ses my indiv	idual needs	49%	26%	8% 13% (	(N=583)
	I receive the support I ne grade le	ed to prepare evel/life after l	for the next high school.	% 56	1%	20% 6% 9% (	(N=582)
	My teacher(s) is/are	e available w	hen needed7°	% 6	2%	17% 10% (	(N=583)
	I	adapt to cha	nges easily 1	1% 5	4%	21% 7% 7% (	(N=582)
		l handle frusti	rations well 9	% 46%	25%	11% 9% (	(N=582)
	I can complete all my assignr	ments in a tim	nely manner 1	0% 499	6 :	26% <mark>7%</mark> 7% (	(N=582)
			0%	20% 4	40% 60%	80% 100%	
			076	20%	.0.0 00/6	00.0 100%	•
	Strongly Agree	Agree	Disagree		gly Disagree	Don't Knov	

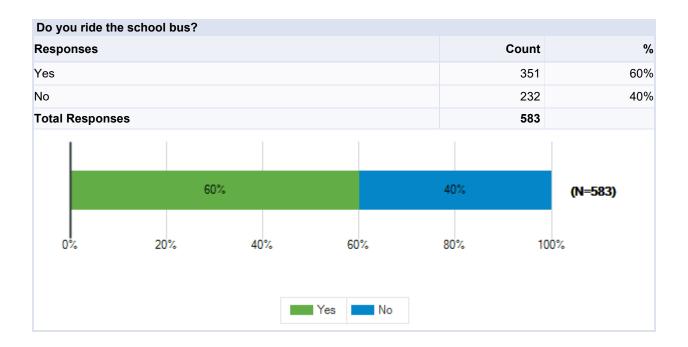
#### &nbsp How strongly do you agree or disagree with each of the following statements? Strongly Strongly Total Agree Disagree **Don't Know** Agree Disagree Responses A principal, teacher, guidance 225 169 85 48 counselor, or college & career (a) facilitator has given me 583 8% 10% 39% 29% 15% advice on how to apply for scholarships. A principal, teacher, guidance counselor, or college & career 55 254 153 72 48 (b) facilitator has given me advice on how to get into 582 9% 44% 26% 12% 8% college or workforce development programs. A principal, teacher, guidance 243 171 70 46 counselor, or college & career (c) facilitator has explored post-583 12% 9% 42% 29% 8% high school career and education paths with me. A principal, teacher, guidance counselor, or college & career facilitator has given me advice on how to -10% 29% 39% 15% 8% (N=583)apply for scholarships. A principal, teacher, guidance counselor, or college & career facilitator has given me advice on how to get - 9% 44% 26% 12% 8% (N=582)into college or workforce development programs. A principal, teacher, guidance counselor, or college & career facilitator has explored post-high school - 9% 42% 29% 8% (N=583)career and education paths with me. 0% 20% 40% 60% 80% 100% Strongly Agree Agree Disagree Strongly Disagree Don't Know

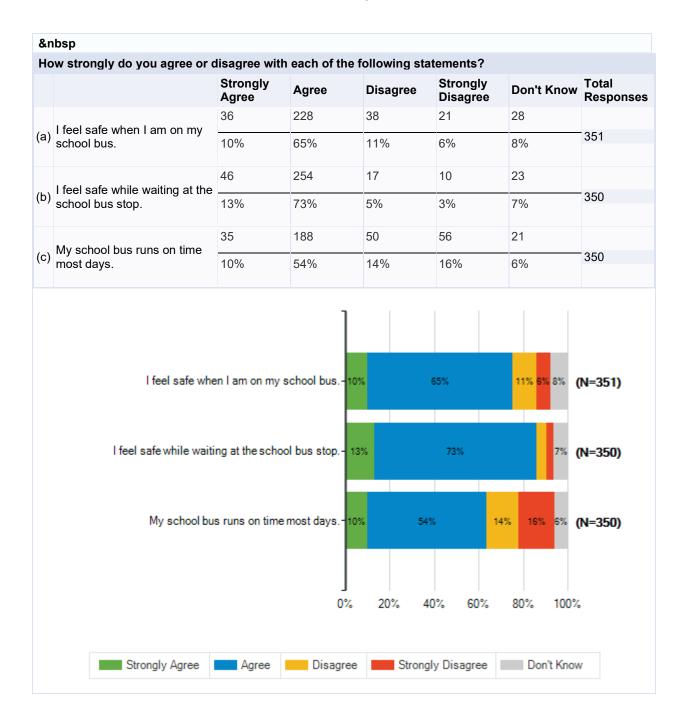
	w strongly do you agree or d	lisagree wit	h each of the	following sta	tements?		
		Strongly Agree	Agree	Disagree	Strongly Disagree	Don't Know	Total Response
	My paranta/guardiana aak ma	177	332	48	15	11	
a)	My parents/guardians ask me about my day at school.	30%	57%	8%	3%	2%	583
	My parents/guardians	72	237	175	62	37	
b)	participate in school activities with me.	12%	41%	30%	11%	6%	583
	My parents/guardians communicate with my	79	253	133	44	71	
c)	teachers about how I am doing in school.	14%	44%	23%	8%	12%	580
	My parents/guardians or other family members help	124	324	75	31	28	
d)	me with my homework if I ask.	21%	56%	13%	5%	5%	582
	My parents/guardians ask me	e about my da	ay at school	30%	57%	8%	N=583)
	My parents/guardians ask me My parents/guardians partic		ool activities	30% 2% 41%	57% 30%		(N=583) (N=583)
	My parents/guardians partic	cipate in scho	ool activities with me 1		30%	11% 6% (	•
	My parents/guardians partic  My parents/guardians comm about I  My parents/guardians or other	cipate in scho unicate with how I am doir	ool activities with me 1 my teachers ng in school.	2% 41%	30%	11% 6% (	N=583)

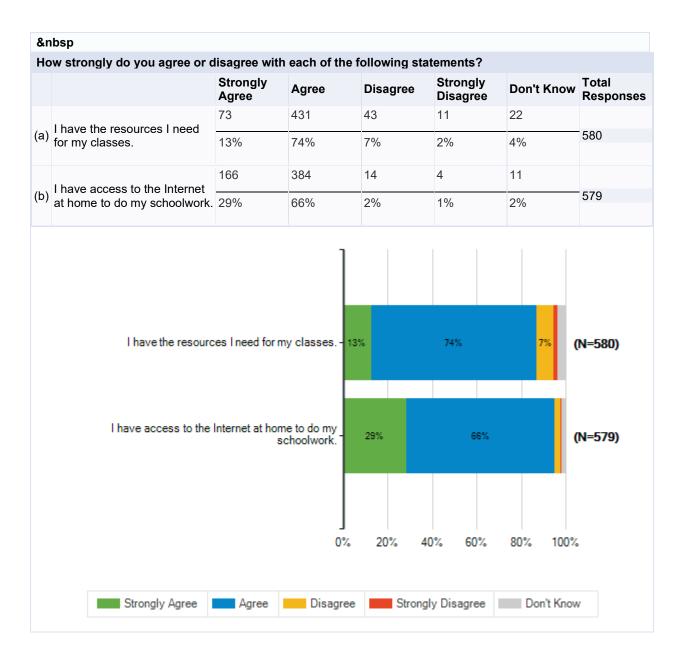
	bsp w strongly do you agree or d	isagree wit	h each of th	e followina sta	atements?		
	n onongry up you agree or a	Strongly Agree	Agree	Disagree	Strongly Disagree	Don't Know	Total Responses
		50	328	86	41	78	
(a)	I feel safe at school.	9%	56%	15%	7%	13%	583
	I am aware of safety procedures at this school,	145	394	19	9	14	
(b)	such as evacuate, hold, shelter, lockout or lockdown.	25%	68%	3%	2%	2%	581
	5	36	272	121	78	71	
(c)	Discipline is enforced fairly for all students at school.	6%	47%	21%	13%	12%	578
	I know what will bannon if I	110	409	21	6	35	
(d)	I know what will happen if I break school rules.	19%	70%	4%	1%	6%	581
	I am not being bullied at this	197	308	31	22	22	
(e)	school.	34%	53%	5%	4%	4%	580
	I have not seen alcohol	86	236	85	112	62	
(f)	and/or drugs at this school.	15%	41%	15%	19%	11%	581
	I have not seen weapons in	140	323	34	29	57	
(g)	this school.	24%	55%	6%	5%	10%	583
	I have not seen students	80	209	95	137	62	
(h)	vaping in this school.	14%	36%	16%	23%	11%	583
	I respect the teachers at this	123	366	44	7	43	
(i)	school.	21%	63%	8%	1%	7%	583
		50	275	122	58	77	
(j)	I feel that other students are friendly at this school.	9%	47%	21%	10%	13%	582
	I believe racial tension is not	76	303	72	53	78	
(k)	a major problem at my school.	13%	52%	12%	9%	13%	582
	I believe cultural tension is	68	323	64	43	82	
(I)	not a major problem at my school.	12%	56%	11%	7%	14%	580
	I believe Lamar CISD holds	73	283	84	53	88	
(m)	students to a high standard of behavior.	13%	49%	14%	9%	15%	581

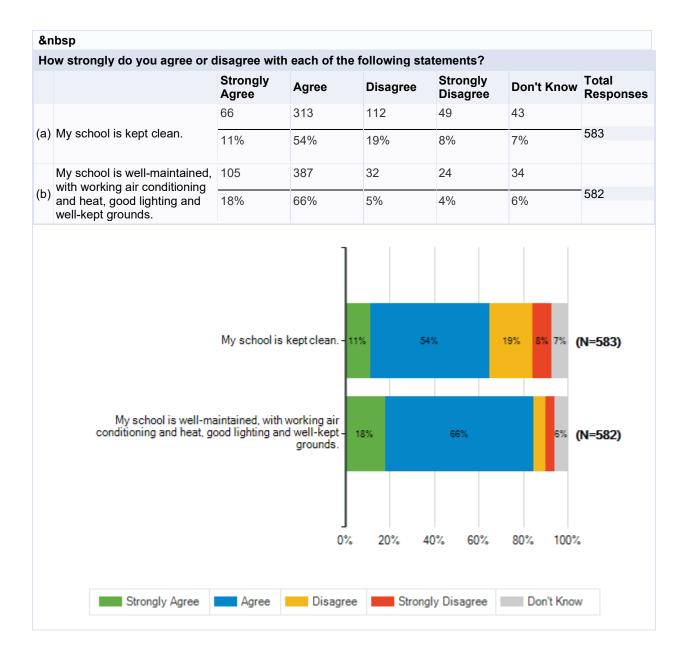


		Strongly Agree	Agree	Disagree	Strongly Disagree	Don't Know	Total Responses
	ell a teacher or other adult	•	295	78	36	112	Responses
that that that that that the thick that the thick the th	someone is bullying me, person will do something elp.	10%	51%	13%	6%	19%	579
Ctud	anta hara maka it alaar	41	192	156	89	99	
that I	ents here make it clear bullying is not tolerated.	7%	33%	27%	15%	17%	577
Too	shara hara maka it alaar	75	311	83	38	72	
that I	chers here make it clear bullying is not tolerated.	13%	54%	14%	7%	12%	579
	If I tell a teacher or oth bullying me, that person v			0% 519	6 139	<mark>6% 19% (</mark>	N=579)
		will do someth	ning to help. <sup>-1</sup>	0% 519 % 33%	6 139 27%		N=579) N=577)
	bullying me, that person v	will do someth	llying is not tolerated.	% 33%	27%	15% 17% (	
	bullying me, that person v Students here make it	will do someth	llying is not tolerated7	% 33%	27%	15% 17% (	N=577)



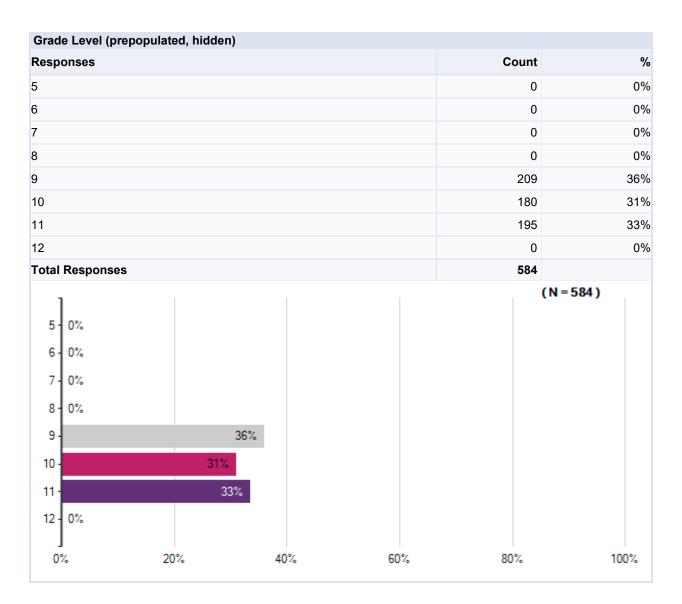


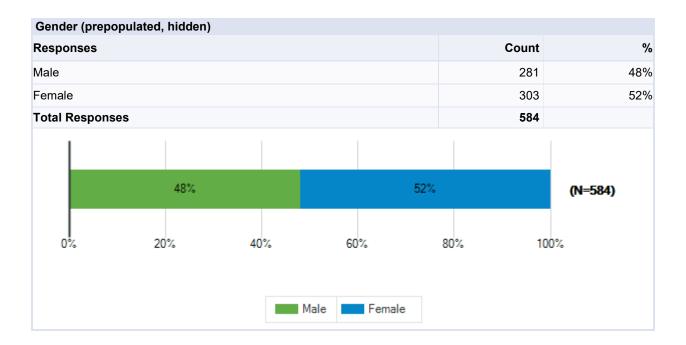


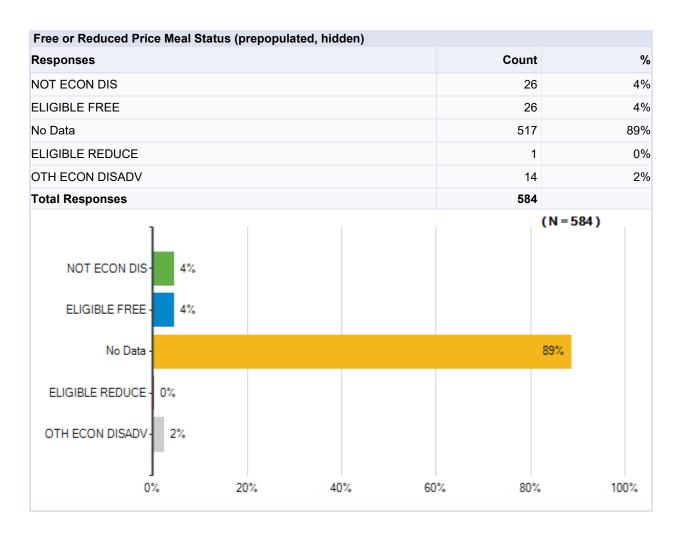


#### **Overall Perceptions of Equity** Thinking about Lamar CISD, how strongly do you agree or disagree with each of the following statements? Strongly Strongly **Total** Agree Disagree **Don't Know** Agree Disagree Responses 63 339 52 22 102 All students have equitable (a) access and opportunity to 578 11% 9% 59% 4% 18% succeed. 43 292 62 30 153 The district distributes (b) resources equitably to all 580 7% 50% 11% 5% 26% schools in the district. The campus equitably 66 345 30 19 120 represents students and (c) families of diverse 580 11% 59% 3% 21% 5% backgrounds. 53 294 50 21 160 (d) Curriculum materials are culturally diverse. 578 9% 51% 9% 4% 28% All students have equitable access and opportunity to 59% 9% 18% (N=578)succeed. The district distributes resources equitably to all 50% 26% (N=580)schools in the district. The campus equitably represents students and families 59% 21% (N=580)of diverse backgrounds. Curriculum materials are culturally diverse. - 9% 51% 28% (N=578)0% 20% 40% 60% 80% 100% Strongly Agree Strongly Disagree Don't Know Agree Disagree

#### **Culture and Climate** Thinking about your school, how strongly do you agree or disagree with each of the following statements? Strongly Strongly Agree Disagree **Don't Know** Agree Disagree Responses 87 347 8 34 105 School leaders and staff at (a) my school are welcoming to 581 15% 6% 18% 60% 1% families of all cultures. School leaders and staff at 352 25 8 83 114 my school are welcoming to 582 families of all economic 14% 60% 4% 1% 20% backgrounds. School leaders and staff at 90 351 27 6 107 my school are welcoming to (c) families of all 581 60% 1% 15% 5% 18% races/ethnicities. 89 349 19 5 120 School leaders and staff at (d) my school are welcoming to 582 15% 60% 3% 1% 21% families of all religions. School leaders and staff at 97 353 17 3 110 my school are welcoming to 580 families who speak 17% 61% 3% 1% 19% languages other than English. School leaders and staff at my school are welcoming to 60% 18% (N=581)families of all cultures. School leaders and staff at my school are welcoming to 60% 20% (N=582)families of all economic backgrounds. School leaders and staff at my school are welcoming to 15% 60% 18% (N=581)families of all races/ethnicities. School leaders and staff at my school are welcoming to 21% 60% (N=582)families of all religions. School leaders and staff at my school are welcoming to 17% 61% 19% (N=580)families who speak languages other than English. 0% 20% 40% 60% 80% 100% Strongly Agree Agree Disagree Strongly Disagree



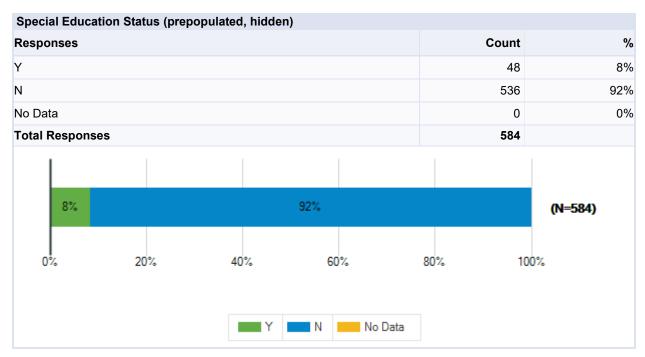


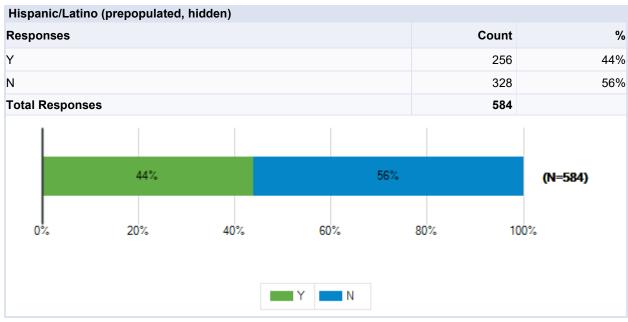


Language Spoken at Home(prepopulated, hidden)	Count	%
Responses		
AFRIKAANS	0	0%
AKAN	0	0%
ALBANIAN, TOSK	0	0%
AMHARIC	2	0%
ARABIC	4	1%
BALINESE	0	0%
BENGALI	0	0%
BOSNIAN	0	0%
BURMESE	0	0%
CAMBODIAN	0	0%
CANTONESE	2	0%
CEBUANO	1	0%
CHAOCHOW/TEOCHIU	0	0%
CHINESE	0	0%
CROATIAN	0	0%
CROW	0	0%
CZECH	0	0%
EFIK	0	0%
ENGLISH	409	70%
ESKIMO	0	0%
ESTONIAN	0	0%
ETHIOPIC	0	0%
EWE	0	0%
FARSI	3	1%
FINNISH	0	0%
FRENCH	2	0%
FUKIEN/HOKKIEN	0	0%
GERMAN	0	0%
GUJARATI	2	0%
HAINANESE	0	0%
HAITIAN-CREOLE	0	0%
HAKKA	0	0%
HAUSA	0	0%
HEBREW	0	0%
HINDI	6	1%
HUNGARIAN	0	0%
IBO/IGBO	3	1%

22 25 diffiate barvey for beateries		
INDONESIAN	0	0%
ITALIAN	0	0%
JAPANESE	0	0%
KACHE	0	0%
KONKANI	0	0%
KOREAN	0	0%
KRIO	0	0%
KURDISH	0	0%
LAOTIAN	0	0%
LINGALA	0	0%
LITHUANIAN	0	0%
LUGANDA	1	0%
MALAY	1	0%
MALAYALAM	3	1%
MANDARIN	1	0%
MANDE	0	0%
MARATHI	0	0%
NATIVE AMERICAN LANGUAGES	0	0%
NEPALI	0	0%
NORWEGIAN	0	0%
No Data	0	0%
ORIYA	0	0%
OTHER LANGUAGES	2	0%
PANJABI	1	0%
PASHTO	0	0%
PILIPINO	5	1%
POLISH	0	0%
PORTUGUESE	1	0%
RUSSIAN	0	0%
SAMOAN	0	0%
SERBIAN	1	0%
SHANGHAI	0	0%
SHONA	0	0%
SIKKIMESE	0	0%
SINDHI	1	0%
SINHALESE	0	0%
SOMALI	0	0%
SOTHO	0	0%
SPANISH	102	17%
SWAHILI	0	0%
SWEDISH	0	0%

TAIWANESE/FORMOSAN/MIN NAN	0	0%
TAMIL	0	0%
TELUGU	1	0%
THAI	0	0%
TIBETAN	0	0%
TIGRINYA	3	1%
TIWA	0	0%
TURKISH	1	0%
UKRAINIAN	0	0%
URDU	8	1%
VIETNAMESE	15	3%
YORUBA	3	1%
Total Responses	584	





White Asian American Indian or Alaskan Native Black or African American Native Hawaiian or Other Pacific Islander  Total Responses  White  Asian  45%	261 89 30 200 4 584	% 45% 15% 5% 34% 1% (N = 584)
Asian American Indian or Alaskan Native Black or African American Native Hawaiian or Other Pacific Islander Total Responses	89 30 200 4 584	15% 5% 34% 1%
American Indian or Alaskan Native  Black or African American  Native Hawaiian or Other Pacific Islander  Total Responses  White	30 200 4 584	5% 34% 1%
Black or African American  Native Hawaiian or Other Pacific Islander  Total Responses  White	200 4 584	34% 1%
Native Hawaiian or Other Pacific Islander  Total Responses  White	4 <b>584</b>	1%
Total Responses  White - 45%	584	
White - 45%		N = 584)
	(	N = 584)
American Indian or Alaskan Native - 5%  Black or African American - 34%  Native Hawaiian or Other Pacific Islander - 1%		

